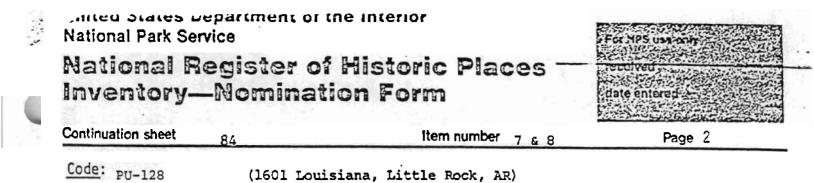
Continuation sheet 83	Item number 1,2,4,6, & 10 Page 1
	UAL DATA SHEET
General Description	
Code: PU-128	Congressional District: Second
Name: Winfield Methodist Churc Address: 1601 Louisiana	ch Current Owner: Winfield Methodist Chur
Little Rock, Arkansa: County: Pulaski	s Address: 1601 Louisiana Little Rock, Arkansas 72206
Architectural Information	
Architectural Firm: Thompson	and Harding
Date of Construction: 1921	Stylistic Influence: Gothic Revival
Original Use: Church	Present Use: Church
Geographical Information	
UTM Reference: 15 566470/384	3490 Acreage: Less than one
• •	Original City of Little Rock Block 166, Lot 1, 2, North ½ of Lot 3.



Physical Description

This large Gothic Revival church, designed around 1921, is located on a corner lot in one of Little Rock's older residential areas. The structure's components consist of: a four bay nave or auditorium block, articulated by brick buttresses, with a gable end entrance on Louisiana Street, a blocky square tower rising at the northeast end of the auditorium at its juncture with the "transept" which is here a two-story educational wing featuring banks of casement windows. Appropriate to its function as a neighborhood church, the varied colors; textures and materials lend a somewhat informal quality to the whole, despite its large size and relatively elaborate ornamentation. The building is faced with tapestry brick in varieçated shades of reddish brown; the mortar blends with the cream colored terra-cotta ornamentation. The roofing tiles are in variegated shades of terra-cotta.

A range of concrete stairs rises from the sidewalk to the principal entrance on Louisiana Street. The traditional tri-partite entrance features solid paneled doors, double leaf doors in the center flanked by two single ones. The entire entrance group is framed by two wide brick piers ornamented with large panels of terra-cotta blind tracery. The three portals are recessed within multiple moldings in Gothic arch shapes and feature tympani of stained glass. **Panels** of terra-cotta blind tracery form a transition from the entrances below to the large Gothic arch stained-glass window above. Four slender terra-cotta

(continued)

Statement of Significance

Thompson and Harding's 1921 design for Winfield Methodist Church displayed their familiarity with the importance of integrating a structure into its setting. Built in one of Little Rock's older downtown residential neighborhoods, Winfield Methodist Church was constructed twenty to thirty years after most of the structures in its neighborhood. Again the use of Gothic Revival influence was used by the firm in its design for an Arkansas church. Although Winfield Methodist Church is a large structure with rather elaborate ornamentation, it conveys a somewhat informal quality through the use of materials: reddish-brown tapestry brick with creamcolored mortar that matches the terra-cotta ornamentation. Like the firm's Cfaftsman houses, the varied textures and earth tones of the building lend an informal, neighborhood quality to this Gothic Revival inspired church.

\$ "

Code:	•				
Continuation sheet	85	Item number 7		Page 3	3
National F Inventory-		f Historic Places - tion Form		te entered	
National Park Se	For NPS use - only				
		and the second	EAF	12/31/84	÷ .


Physical Description


(continued)

piers extend upwards dividing the entrance into three bays and continuing Upward to divide the stained glass window as well. The stained glass panels of this window terminate in terra-cotta trefoil cusps. The sides of the Auditorium are articulated by triple lancet windows of stained glass with trefoil cusps. The large, square bell tower is capped by a wide terra-cotta band featuring crosses in relief, its openings formed by twin lancet window "hapes crowned with cinquefoil tracery and ornamental Bosses.

Statement of Significance







States and	and the second second								als. I.
	С. с.				1 SLM	18 18	VID		X
	ulaski Co.						Z -		
irangle Name				A-A	- ic		2717		- PH
le: 1:24,00					2 L	-0AH -1		+ " Fil-	1 2
F Terence:	PU-090	15	566020/3844140		m		11551-1		
	PU-102	15	567080/3844520		K:3	······································	av -E	10.	7. (
	PU-106	15	566960/3844810	31. 101-1		Lis - L		CT	1. 3 12
	PU-108	15	566890/3844870						
	PU-109	15 .	566710/3844330					5	eid die
	PU-110	15	566830/3844330	PH)				5712	1.01
	PU-115	15	567280/3844220		STA OF	- POHNS	01	5- dille	
	PU-117	15	565730/3844950			51655		AVS	+ 14
2	PU-122	15	563060/3844220		MI Tassu	WOODROW		<u>;0</u> ////	Nor I
	PU-126	15	563670/3843210		AWN		SSOURI -	ENP	11 F
	PU-127	15	566340/3843400			2 162	THO THOMAS	512	12-2
	PU-128	15	566470/3843490		TOON CH	JUONES	ST	Sel Pro	Ence
	PU-134	15	566280/3843710					1	
	PU-135	15	566220/3843810		SCN-	1	ATRICE 151		125
	PU-141	15	565880/3843170		JE CON-		SCL T		112
	PU-142	15	565820/3842960	- GEFT	Y AL	PARK D	57	1.5	- HE-
			and Take the						- Vio-
	PU-143	15	565970/3843430		SUMMIT		5, IH		7 11/F
	PU-144	15	565950/3843270			350			1. 5.11
	PU-145	15	565940/3843220	Stationers (Spirit and a submitted in the local division of the l	WOLFE	Kg_	57 1.		21.21
	PU-148 PU-149	15 15	565930/3843040	which designed the subscription of the subscription of the				JE !!	
	PU-149 PU-150	15	565980/3843040 565980/3842920						-
	PU-150 PU-151	15	565980/3842920						-
	PU-151 PU-152	15	565920/3842430				-3		
	PU-159	15	562730/3844410	1 1 1 1 1 1 1 1 1 1 1 1 1 1 1 1 1 1 1 1	CADSS +	-ICF-			
	PU-163	15	-565680/3844930			1	37	-	1
1.1	PU-165	15	565700/3844960				1350		101-2-
11: "IX'-		M I			ALAC	AT IS		1 A 10	- du
SI FOFL		12	The states of the	10000	DA T	AT			-60-
UH!		1 AV		6	Qu't f	WIT	ST 14 0		- OF
	1 1 1	1 N	V SITTER A		6-2-30	-0-	0-		1 10
	- Ind	1.0			9.4.Dr		Per g		
110 119	1. 5	J. D.						1	EOV
1 E	wer	1	CENTER- 1	Unat 1 st -	144	1 -OY			
I S S				N CEL	1.40-	ONT TO	°-1	I	U_ (van
) \@K \				Unic			1.7	CT	
2 1/ 2/1	And	N		18/10		いに見		YE	5
11-201			F-L P F	~~~~~~~~~~~~~~~~~~~~~~~~~~~~~~~~~~~~~~		1 - W	E C		7
E	and a second	11	1-1-1-	A	- POCK		the sector	T	0
1201-	NIN		5 (i-)		715	1-001	57. (-0-
1 501			12-1-2		-12-0		- Service	小い	E.
C:	H IER RCHAN		1	Till and in	Lange L). 30 · 015	5:10=	1
- stis		÷	N-M-1	Cel al	11-17		131-0-	1	El Que
250	A			71.84	EFT Land			-0-	
	11	1.	={-111-		4.20			200	-1157
= ==] 9	11 º 11	9 .0			(-913 E)	the wood	12		
illam	11 11	S	Mr. C. T. F.		//411	BARBEN	37 01		
	10 1	1	1 U. 41		200	~··· .	ا المحلف		2 Car
	int	Su	-/		and the second	MANGER	ST 3	ToT I	- ZA
Sunning St	11 10 "	Nie in			ERN	COL	1		1.57
	1	10	1 1 . 1				S and	112 1	
	111 22				Containter of			1-1-7	
			2 2 1	No 1				NIC	- 1.1-
· · · · · · · · · · · · · · · · · · ·	11.00		TIS CIT	9	SECTOR		0	1	
-	0-1111-	1			1 4 4	1	The de		·